October 2010 - Digging Deep

Gardening with Cynthia Brian: FALL-ING

"Stand still. The trees ahead of you and the bush beside you are not lost." Albert Einstein



Japanese Maple is awe-inspiring

Te arrived home from Lake Tahoe and couldn't get into our driveway. Half of our magnificent cottonwood tree blocked the road. About sixty feet of branches sprawled across the front yard. A herd of deer, including two bucks, nibbled on the leaves, while ten wild turkeys double-gobbled. Amazingly, it was a clean fall and nothing was broken-not the sprinklers, statuary, or other plantings. names of members you can rely on. We were grateful we had not been home as this is an area where I am

always gardening. My grandfather was not so fortunate. Two gigantic American elms graced his Napa Valley landscape, both infected with Dutch Elm disease. After my uncle's new truck was crushed by a falling limb, my grandpa petitioned the city of Napa for the right to have the trees removed. He was told the trees were protected and endangered. He was not allowed to have them cut down. One clear still day as he was mowing his lawn, the giant elm decided to topple, killing him instantly.

How healthy are the trees on your property? At this time of year, it's important to prepare for Indian summer heat as well upcoming winter storms. Inspect your trees for disease, dead branches, or split trunks. Get out the chain saw to remedy the situation and stake or anchor trees that could be uprooted or broken by wind. There are arborists in our community who know exactly how to prune, cut, or eliminate aesthetically. Check your local Chamber of Commerce for

Trees fall in storms and trees fall on completely calm, tranquil days. The factors contributing to a falling tree are the character of the wood, moisture in the soil, depth of the roots, accumulation of dampness on the leaves and branches, and ferocity of the wind. Fastgrowing trees normally have shallower roots while pines, cedars, and evergreens such as magnolia risk damage because of expansive branching. When the soil is drenched, any tree is susceptible to breakage. Safety of human life as well as the longevity of the specimen rely on arduous attention.

Fall is also the time to enjoy the kaleidoscope of colors in na-

rooting. In addition, nurseries often offer discounts as they clean out inventory before the winter season. To find the colors your want in your garden, what better opportunity than to see them in their magnificent autumn cloaked splendor? Plan for future energy savings by planting a windbreak of low-crown shrubs which can cut your heating bills by thirty percent. Keep in mind that the distance from your home foundation needs to be two-five times the mature height and that smaller bushes planted within onethree feet will act as insulation.


Gather the falling leaves for your compost pile. The decomposition replenishes the nutrients in your soil. Dispose of diseased or bug infested leaves, such as those that have peach leaf curl, rust, or

As the growing season comes to an end, collect the seedpods from companion flowers to attract beneficial insects for next year's plantings including dill, caraway, anise, alyssum, marigolds, calendulas, sunflowers, zinnias, hollyhock, and nasturtium. Dry them on cookie sheets or in plain brown paper bags providing plenty of air circulation. Store in paper bags, labeling with name and date. You'll be ready to plant the seeds next spring, and of course, be cautious with the use of pesticides. The goal is to attract beneficial insects, bees, butterflies, and hummingbirds and keep them alive and healthy.

It's also time to plant your winter crops, specifically peas, spinach, lettuce, chard, parsley, and chives, which won't require much sunlight. It's also a great idea to plant a cover crop of beans, peas, or vetch to add nitrogen to your dormant vegetable garden. Your soil will be restocked with the nutrients that were depleted from this season's crops.

In your flower garden, dig up extra gladiola cormlets. Nick them gently or soak them in full strength bleach for a few hours which will help them sprout when planted. Place in full sun, dug into the ground about two inches deep. Divide your bearded iris rhizomes and re-plant where you need more color. Wait until November to plant daffodils, crocus, and tulips.

Fall is in full swing. Enjoy the colorful show from your hammock. Make certain the branches are healthy and strong while you watch Fall falling.



Bird feeder amidst fall brushstrokes Photo Cynthia Brian



Annual Fall Sale Ends Oct. 31st

50% Off 5 Gallon Roses reg. \$30ºº

now \$1500

20% Off California

up to 50% Off **General Nursery** Stock, selected items

Free Plants with Purchase

Moraga Garden Center located at the Moraga Shopping Center 925-376-1810



Garden Lights landscape & pool development inc.

Garden Lights is an Award Winning Landscape Design-Build Firm Offering Services in . . .

- - Planting Masonry Concrete Carpentry

• Landscape Design & Installation

- w-voitage Landscape Lighting
- Pool / Spa Design, Installation & Remodels
- Water Gardens, Ponds & Waterfalls



PONDS

CLEANUP &

HAULING

Design & Install with just one call. 925-254-4797 **Free Consultations**

Serving the Lamorinda Area for 18 years. Bonded — Licensed & Insured Lic. #702845





sunset palette.

ture's trees. The deep reds we wit-

ness are a result of an increase in the

sugar content while the yellows are

a diminishment of chlorophyll due

to the sunny days of autumn com-

bined with the cooler evening tem-

peratures. Although the chilly

nights do deserve some credit for

the rapid foliage change, the true

reason that the leaves change color

is dependent on species and envi-

ronment. Japanese maples, dog-

woods, liquid ambers, and some

species of crepe myrtle appear

flaming while redbud, ginkgo,

birch, apple, and larch shimmer in

yellows and gold. Oaks change to

russet, Chinese pistache herald Hal-

loween with their pumpkin orange

hues. If you wander the creeks or

hillsides, beware of poison oak as it

is one of the most gloriously col-

ored vines of autumn melding crim-

son, sienna, and scarlet. As the days

grow shorter and the nights linger

longer, the biochemical process

paints nature's landscape with a

buy shrubs, trees, and bushes be-

cause the soil is still warm, vet there

is moisture in the air to assist with

October is the perfect time to


Cynthia's Digging Deep Gardening Guide for October

The ancient Celtic, Christian, and Roman ritual mixed with European folklore marks our Halloween holiday, a day when the dead walk the earth again. Goblins, ghosts, and modern Druids commemorate with costumes, parades, and commercial festivities. Every year I dress up for the trick-ortreaters. Besides the typical witch, cheerleader, princess, and Dracula, I've been a firefighter, pirate, terrorist, superwoman, and Cynthiarella. This year, I am a horticulurist. Don't be too scared...I'll be digging deep!

Here's what needs to be done in your graveyard, oops, I mean garden in October.

- PRUNE your berry vines after you have harvested the fruit for easier picking next season.
- **ORDER** your spring bulbs from catalogs now for planting in November
- PICK any fruit that has fallen to the ground to prevent insect attraction or disease.
- **DEADHEAD** spent annuals.
- MOVE baskets and pots to a shady area when Indian summer is hottest.
- THROW two or three matchsticks into each hold before planting bulbs. The sulphur kills insects and enriches the soil.
- PROPAGATE geraniums and pelagoniums by cutting back nonblooming stems and planting in damp soil.
- BUY trees boasting autumn colors now.
- STAKE young trees and prune dead or dried limbs from established ones. • CALL an arborist to inspect your large limbs and trunks.
- VISIT nurseries to check out the fall selection of plants and bulbs. • CHECK around your house for fire hazards and flammable materials.
- October is the height of fire season. **FERTILIZE** begonias and roses for more blooms.
- **FEED** your citrus.
- TRANSPLANT calendulas, Iceland poppies, dianthus, forget-me-nots, primroses, Shasta daisies, agapanthus, and daylilies.
- FREEZE or can your extra harvest of fruit and vegetables for winter delights.
- EAT the flowers on your herbs, such as chives, garlic, basil, mint, dill, and other flowering herbs.
- HARVEST the last of your grapes. Add the colorful leaves and vines for a spectacular autumn arrangement.
- **RAKE** your leaves into a compost pile. Great soil will be ready before the holidays. **PLANT** your new lawns or reseed tired ones
- now for the fastest, healthiest growth. **DECORATE** your front porch with cornstalks
- from your garden **PICK** your pumpkins and carve funny
- jack o'lanterns.

Have a haunted Halloween! Happy Gardening to You! ©2010 Cynthia Brian



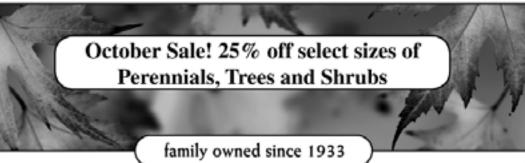


BLUE JAY FELDMAN OWNER/OPERATOR

WWW.BLUERIDGELC.COM







Trees · Shrubs · Vines · Annuals · Perennials Vegetables · Containers · Statuary & Fountains Indoor Plants • Decorative Items

www.mcdonnellnursery.com

196 Moraga Way • Orinda • (925) 254-3713 • Open Daily